

# Magnifiers & Comparators

The smallest details and minutiae in evidence can lead to a match, an identification, and the establishment of justice. Our magnifiers and comparators are used globally to examine evidence and trusted by examiners and technicians to help them execute their mission.

We have the right tools for you backed with a full line of Latent Fingerprint and Footwear Examination Classes to help you build your skills.

From our comprehensive line of hand-held magnifiers to advanced digital and videobased comparators, we have the right solution for your classification and comparison needs.

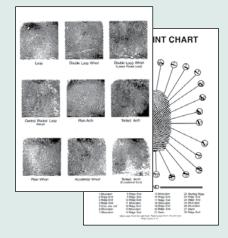


#### Introduction to the Science of Fingerprints Course



The first in a series of 6 fingerprint classes, this course introduces the science of fingerprint identification that's based on the uniqueness and permanence of friction ridge structures. The ability of the technician to accurately classify and identify fingerprint patterns is essential.

The student will learn fundamental techniques of fingerprint pattern interpretation and how this information is used to accurately classify, compare, and identify fingerprints.



For more information about this and all other training courses, visit www.sirchie.com or call us at (800) 356-7311.

# **Magnifiers**

#### **Ridge Pro Plus Digital Magnifier**

This powerful, hand-held digital magnifier offers a 5-inch wide-screen LCD screen with up to 14x magnification for easy examination. Features include the ability to capture and send an image via USB port, store up to 80 images, built-in stand & lights, built-in handle for field use, and more.



#### No. FXM50

**Ridge Pro Plus Digital Magnifier** 

#### **Professional Fingerprint Magnifier**

Our most popular magnifier, the JC100P is sturdy, rugged and

built for years of use. An optional locking ring will ensure your setting is maintained. Precision focus with four available classification discs: The Henry Disc, the Battley Disc, the Henry/Battley Disc, and the Miracode Palm Disc.





	r roressionar ringerprint magniner
No. JC101LR	Locking Ring
No. JC101H	Henry Disc
No. JC101B	Battley Disc
No. JC101HB	Henry/Battley Disc
No. JC101M	Miracode Disc

#### **M1 and M2 Fingerprint Magnifiers**

Our M1 and M2 magnifiers have superb image clarity and sharpness and feature fine focusing and a lock ring. Both magnifiers provide 4.5x magnification while the M2 features a height adjustment knob. Also available are compatible classification discs: The Henry Disc, the Battley Disc, the Henry/ Battley Disc, and the Miracode Palm Disc.



M1 Magnifier

M2 Magnifier

No. PFP100	M1 Fingerprint Magnifier
No. PFP200	M2 Fingerprint Magnifier
No. PFH10	Henry Disc
No. PFB11	Battley Disc
No. PFHB12	Henry/Battley Disc
No. PFM13	Miracode Disc

#### **Rack & Pinion Focus Fingerprint Magnifier**

Featuring a two-element 4.5X magnification system with a smooth rack-and-pinion focusing mechanism, this system will ensure you have sharp clear images. Also available are compatible classification discs: The Henry Disc, the Battley Disc, the Henry/Battley Disc, and the Miracode Palm Disc.



No. JC200	Rack & Pinion Focus Magnifier
No. JC201H	Henry Disc
No. JC201B	Battley Disc
No. JC201HB	Henry/Battley Disc
No. JC201M	Miracode Disc

#### Ridge PRO Fingerprint Magnifier

Our premium product in our magnifier line, the Ridge PRO is lightweight for its size but rugged and built for hard use. Its textured rubber barrel makes it easy for you to maneuver and with a

rubber guard, it's comfortable for the eye and face. The magnifier has a 3X magnification and a 2" wide lens that makes it virtually distortion-free.



**Ridge PRO Fingerprint Magnifier** 

#### No. RPM350

#### Wide-Field Fingerprint Magnifier

Study a much larger field of view with this magnifier. Images will appear sharp and clear over the entire viewing area and a thumbscrew allows fast and simple focus. It features 3.2X magnification. Available classification discs include: The Henry Disc,

the Battley Disc, the Henry/Battley Disc, and the Miracode Palm Disc.



No. JC300	Wide-Field Fingerprint Magnifier
No. JC301H	Henry Disc
No. JC301B	Battley Disc
No. JC301HB	Hnery/Battley Disc
No. JC301M	Miracode Disc

#### **Super Wide-Field Fingerprint Magnifier**

Ideal for fingerprint comparison, this 3.5X magnifier features an exceptionally wide fieldof-view. Using the convenient thumbscrew locking adjustment, you can focus in on details quickly. Also available are compatible classification discs: The Henry Disc, the Battley Disc, the Henry/Battley Disc, and the Miracode Palm Disc.





/ide-Field Fingerprint Magnifier
Henry Disc
Battley Disc
Henry/Battley Disc
Miracode Disc

#### **Aspheric Stand Magnifiers**

Not all evidence is on a flat surface so our No. JC5214 4X magnifier features a swivel head for those hard-to-reach areas. Also available in non-swivel head versions in 6X and 8X magnification. All feature a wide undistorted viewing field for less eyestrain, and are lightweight and ready for years of use – also perfect for classrooms!



JC5214 Features a swivel head



No. JC5214	4X Aspheric Stand Magnifier
No. JC4206	6X Aspheric Stand Magnifier
No. JC4208	8X Aspheric Stand Magnifier

#### **Magnifiers/Fingerprint Readers**

Ideal for examining latent print and other physical evidence, these polished glass lenses feature maximum detail. Sizes include: 2 ½", 3", 3 ½", 4", 4 ½". Also available in plastic frames with easy-to-grip handles and sizes: 3", 3 ½", 4"



2 ½" Magnifier, 3X
3" Magnifier, 2X
3 ½″ Magnifier, 2X
4" Magnifier, 2X
4 ½″ Magnifier, 1.75X
3" Plastic Handle Magnifier w/10" focus, 2X
3 ½" Plastic Handle Magnifier w/10" focus, 2X
4" Plastic Handle Magnifier w/10" focus, 2X

#### **Dactyloscopic 5X Fingerprint Magnifiers**

These compact magnifiers include a diopter adjustment on the control knob, and come with a Henry Classification disc. Options include: Battley, Henry-Battley and the Miracode Palm classification discs. Model available with LED Light.









No. FM1008 includes a LED Light

#### **Optional discs** No. FM1007 5X Magnifier (Henry Disc included) 5X Magnifier w/LED light (Henry Disc included) No. FM1008 No. FM10078BD **Battley Disc** No. FM10078HB Henry/Battley Disc No. FM10078MP **Miracode Disc**

#### **Dual Magnification Fixed Focus Magnifier**

This magnifier gives you two options of magnification: 3.5 and 7. It's intended to verify fingerprints and documents with security features.



#### **Fixed Focus 10X Magnifiers**

Perfect for small security features or details with up to 10x magnification. You have the flexibility to choose from multiple options:

- A measuring disc for precise examination.
- A white light source
- · A diopter adjustment and two white light sources
- · A white light source and measuring disc
- Two white light sources, a diopter adjustment, and a measuring disc.







No. FM1001	10X Fixed Focus Magnifier
No. FM1002	10X Fixed Focus Magnifier w/precision disc
No. FM1003	10X Fixed Focus Magnifier w/white light source
No. FM1003M	10X Fixed Focus Magnifier w/diopter adjustment
No. FM1004	10X Fixed Focus Magnifier w/light and disc
No. FM1004M	10X Fixed Focus Mag w/diopter adj, 2 lights & disc

# **Ridge Counters**

#### **Reversible Ridge Counter**

A long-time favorite is back by popular demand! This indestructible ridge counter features a reversible point that stows neatly inside the body when not in use.



#### **Reversible Ridge Counter**



No. RC221

This counter features a push-button retractable point, which can be replaced.



No. GL004	Retractable Ridge Counter
No. GL0051	Replacement Point

No. FM1005

**Dual Magnification Fixed Focus Magnifier** 



#### **Fixed Focus Compact Device Magnifiers by Regula**

These compact magnifiers are ideal for documents with security features, such as passports, ID cards, driving licenses, and signatures. These devices can detect main security features in printing, compare sizes, and detect mechanical and chemical alterations in document structure. Has up to 10x magnification (20x magnification in some models) and has several different options so you have the flexibility to get what you need:

- · White and 365nm UV lights
- White light, 365nm UV lights and a measuring disc
- White lights, 365nm UV lights and retroreflective light
- White lights, 365nm UV lights, retroreflective light, and a measuring disc
- White light, 365nm UV light, and IR Anti-Stokes visualizer
- White light, 365nm UV light, IR Anti-Stokes visualizer, and a measuring disc
- White light, 365nm UV, 313nm UV, 254nm UV light, retroreflective lights, and a IR Anti-Stokes Visualizer
- White light, 365nm UV, 313nm UV, 254nm UV light, retroreflective lights, IR Anti-Stokes Visualizer, and a measuring disc

- White light, 365nm UV lights and a polarizing filter
- Two white lights, 254nm, 313nm, 365nm, 400nm, retroreflective, IR Anti-stokes, and holographic and OVD visualization, and measuring disc.
- Two white lights, 254nm, 313nm, 365nm, 400nm, retroreflective, IR Anti-Stokes, holographic & OVD visualization
- · Up to 20x magnification with white and 365 UV lights
- Up to 20x magnification with white and 365 UV lights, and a measuring disc



No. DC1010



No. DC1013



No. DC1011



No. DC1019



No. DC1021



No. DC1022



No. DC1025



Measuring Disc

No. DC1010	10X Compact Device (white, uv lights)
No. DC1010C	10X Compact Device (lights and disc)
No. DC1011	10X Compact Device (white, UV light, retroreflective)
No. DC1011C	10X Compact Device (w/disc, white, UV light, retroreflective)
No. DC1013	10X Compact Device (with ir anti-stokes)
No. DC1013C	10X Compact Device (with disc)
No. DC1019	10X Compact Device (UV lights, retro lights, IR)

No. DC1019C	10X Compact Device (with disc, UV lights, retro lights, IR)
No. DC1021	10X Compact Device (with polarizing filter)
No. DC1022	10X/20X Compact Device (white, UV lights)
No. DC1022C	10X/20X Compact Device w/disc (white, UV lights)
No. DC1025	10X Compact Device (2 white lights, ovd visualization)
No. DC1025C	10X Compact Device (lights, visualization, disc)

Sales@sirchie.com • international@sirchie.com • 800.356.7311 • 919.554.2244 • #policepartners • #SirchieSupports • #CommandEveryScene

**Attached Case Magnifier** 

**Retractable Magnifier** 



## **Miscellaneous Magnifiers**

#### Magni-Focuser

Have your hands free with these binocular lenses on an adjustable padded headband. You can wear it over your eyeglasses and the lens will flip up when you're not using them.

#### No. JC110

#### **Stand Magnifier**

This sturdy 4X magnifier is a good all-round choice for laboratories or classrooms. It also has a wide-field viewing.



**Magni-Focuser** 

**Stand Magnifier** 

#### No. JC5428

#### **Acrylic Magnifiers**

View evidence with as much light as you can in your environment. These magnifiers gather surrounding light and concentrate it on the area below the magnifier base. With 4X magnification and a wide-field viewing, several people may view evidence at the same time.



No. JC349M	2 ½" Acrylic Magnifier
No. JC350M	3 ½" Acrylic Magnifier
No. JC351M	4 1/2" Acrylic Magnifier

#### **Professional Folding Magnifier with Case**

Have your magnifier always with you with this compact 5X magnifier which folds up. It stores in its vinyl case.



#### No. 313M

Professional Folding Magnifier w/case

#### **Attached Case Magnifier**

The perfect size for kits or to carry in your pocket with this inexpensive 1 3/4" diameter lens.



#### **Retractable Magnifier**

You'll get a full 2X magnification over a larger viewing area (2 3/4" x 1 1/2"). It retracts easily to fit in your pocket.

#### No. 325M

#### Flashlight Fingerprint Magnifier

This illuminated magnifier offers 5x magnification. Requires 2 D cell batteries, not included.



#### No. 314M

#### Illuminated Fingerprint **Magnifying Glass**

Slip this magnifier in your jacket or pocket so you'll have it on you anywhere. It has a built-in illuminator and a powerful 4X lens in a tough, plastic case.

No. JC7538

**Illuminated Fingerprint Magnifying Glass** 



# **Flashlight Fingerprint Magnifier**



#### Illuminated Swing Arm Magnifier

Easily mount this magnifier to your laboratory table to examine a variety of evidence. It features a 360 degree head/swing arm and is designed to stay parallel to the viewing surface with three diopters of magnification.



 No. 465M
 Illuminated Swing Arm Magnifier, 110V

 No. 465M220
 Illuminated Swing Arm Magnifier, 220V

#### UVBeam<sup>™</sup> UV Examiner

The BUV200 UVBeam<sup>™</sup> UV Examiner features two 9-watt lamps operating at 365nm. It's perfect in the examination of UV sensitive materials and can be used at events where invisible skin marking inks are used for pass in-pass out applications. 110V AC operation.



**UVBeam UV Examiner** 

#### No. BUV200

### Comparators

#### **Illuminated Comparator**

This magnifier offers wide-field view magnification and a goose neck assembly with a lamp head to help reduce your eye strain. The enlarged viewing base and 9" viewing height gives you flexibility to work with larger evidence.



No. FX8B	Forensic Optical Comparator, 110V AC
No. FX8B220	Forensic Optical Comparator, 220V AC

No. 365M	Illuminated Magnifier, 110V AC
No. 365M220	Illuminated Magnifier, 220V AC

#### **Forensic Optical Comparator**

Under normal circumstances, examining evidence is a tedious eye-straining chore with hours spent peering through a microscope or magnifier. Not anymore. The Comparator takes the "chore" out of close and careful evidence examination and comparison. Its features are:

- It puts the evidence upfront in a clear, crisp, magnified image.
- Two prints have a side-by-side image display (no overlapping!)
- Control knobs let you switch between 6.5x and 10x magnification
- Available in 110V and 220V



#### **Digital Forensic Evidence Examination Station**

The Digital Forensic Evidence Examination Station makes evidence examination more efficient and it's easy to use for forensic physical examination, which takes many forms, shapes, and sizes. New 1080HD Display!



#### You need this station if you examine:

- Tools and toolmarks
- · Fingerprint/palm print record cards and latent prints
- Footprint evidence
- Trace evidence: hair, fibers, glass fragments, soil, etc.
- Documents: printed and handwritten
- And much more.

#### With this station, forensic examiners will have:

- The ability to view small details with a moveable viewing table and fully adjustable magnification up to 50X.
- A wide range of color correction, brightness, and contrast on an oversized 22-inch LCD, high-definition viewing screen.
- Plenty of room on the mounting table to exam 3D objects. Magnets can also secure evidence to the evidence platform.
- Connect and control from any computer with the FXE350 software, which is included. You can use your own computer to turn the station's lights on and off, adjust screen colors, pause the camera, and adjust the brightness of the images.

No. FXE350A Digital Forensic Examination Station w/capture software



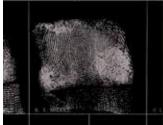
Fully adjustable magnification (up to 50X) allows you to examine minute details of forensic evidence.

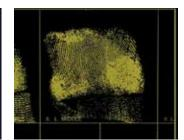


Moveable work table is fully adjustable

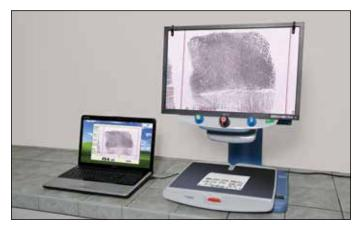


User-friendly capture software included





Use onboard controls to adjust brightness, contrast & reverse or colorize picture



FXE350A Digital Forensic Evidence Examination Station includes Digital Screen Capture. *Laptop computer not included.* 

#### FOCOS2 Dual Camera Forensic Optical Comparator/Examination Station

With the FOCOS2, examiners can easily compare two pieces of evidence with this efficient tool. Two 8 MP cameras are mounted side-by-side on swing arms, so examiners can adjust cameras in an unparalleled range of motion to view all physical evidence. Both cameras have integrated LED ring light technology so examiners can view evidence items under white, blue, and longwave UV light.

#### Key features include:

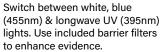
- Live camera capture with CSIPIX software to easily compare latent and other physical evidence.
- Magnet mounted yellow and orange camera filters for eliminating backgrounds while viewing fluorescent powders, dye stains or other evidence with UV or Blue lights
- Stylus-based WACOM touch screen monitor to make annotations, notes and documentation directly onto images captured by the cameras or uploaded from case files
- An integrated PC built to the specifications for fast software and camera processing. This PC uses CSIPIX, a comparator software designed for Windows specifically for forensic professionals. With this software, examiners can compare 2 images side-by-side with a complete suite of photo editing tools, written specifically for forensic casework.






Articulating arms allow for many evidence viewing and capture possibilities.







No. FOCOS2

**Dual Camera Forensic Optical Comparator** 



Compare evidence side-by-side on the live view screen.




Import images into included CSIpix software.



Pricing information: For current pricing, please consult the included price list, visit www.sirchie.com, or call (800) 356-7311





# You focus on your mission, we'll get you & your team there safely

We live out a simple mantra: If it has wheels, we can do something with it. Evidence Collection. Mobile Command. Surveillance. SWAT/Rapid Deployment. Prisoner Transport. And more. We can repurpose and update your existing vehicles or create a customized turnkey solution. Since we're a single-source provider of speciality vehicles, we can put you squarely in the driver's seat to design and outfit a vehicle that rolls just right.

Contact us today to discuss your vehicle needs!

